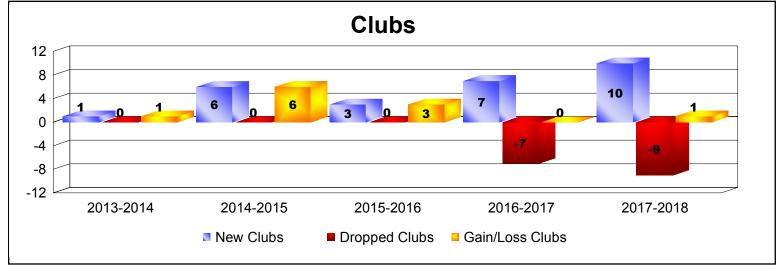
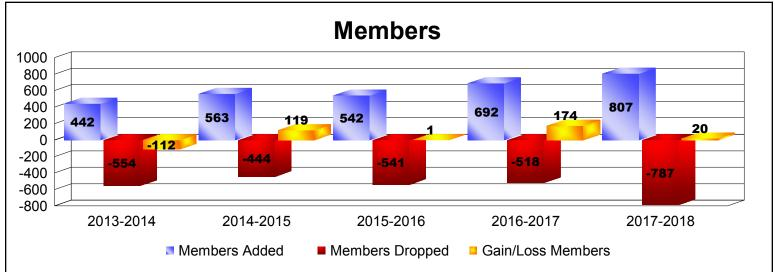
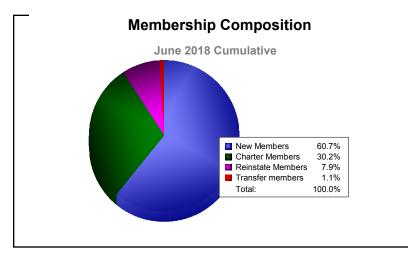
District 320 D

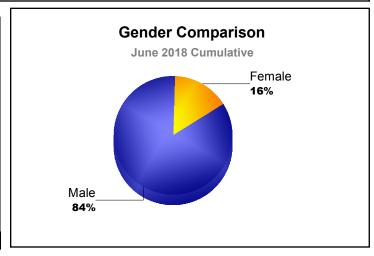
As of June 2018 Cumulative

Year	New Clubs	Dropped Clubs	Gain/ Loss Clubs	New Members	Charter Members	Reinstate Members	Transfer Members	Total Member Added	Total Members Dropped	Gain/ Loss Members
2013-2014	1	0	1	295	88	58	1	442	-554	-112
2014-2015	6	0	6	353	152	55	3	563	-444	119
2015-2016	3	0	3	384	108	24	26	542	-541	1
2016-2017	7	-7	0	522	161	7	2	692	-518	174
2017-2018	10	-9	1	490	244	64	9	807	-787	20
Average	5	-3	2	409	151	42	8	609	-569	40









MBR0065 Page 1 of 1 8/27/2018 9:25:41AM